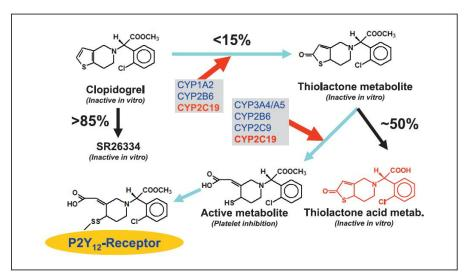


**A PRAGMATIC** RANDOMIZED TRIAL OF CYP2C19 GENOTYPING **IMPLEMENTATION FOLLOWING PERCUTANEOUS CORONARY INTERVENTION (PCI)** 

Sony Tuteja, PharmD, MS Twitter @sony\_tuteja

Perelman School of Medicine at the University of Pennsylvania, Philadelphia, PA

### CYP2C19 polymorphisms and clopidogrel response



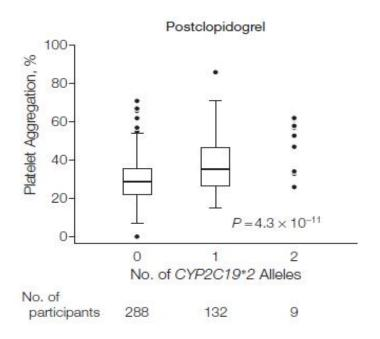
	CYP2C19*2 Minor allele Frequency
Europeans	0.15
African	0.15
East Asian	0.29
South Asian	0.35

Trenk D et al. Thromb Haemost 2013

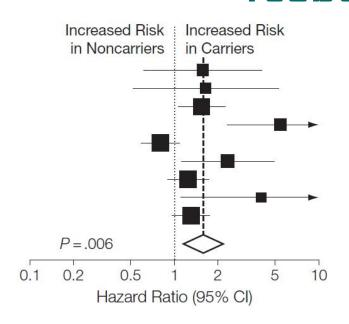
Scott et al. Clin Pharm Ther 2013



### CYP2C19 polymorphisms and clopidogrel response







Mega JL et al. JAMA 2010



### Conflicting recommendations exist for CYP2C19 testing

- Clinical Pharmacogenetics guidelines recommend prasugrel or ticagrelor in CYP2C19 LOF carriers.
- FDA placed a "black box" warning on the clopidogrel label in 2010 recommending alternative agents among carriers of 2 LOF alleles. <sup>2</sup>
- ACC/AHA guidelines do not recommend routine CYP2C19 genetic testing. <sup>3</sup>



<sup>&</sup>lt;sup>1</sup> Scott SA et al. Clinical Pharmacology and Therapeutics 2013

<sup>&</sup>lt;sup>2</sup> https://www.fda.gov/Drugs/DrugSafety/default.htm

<sup>&</sup>lt;sup>3</sup> Levine GN et al. Circulation 2016

### <u>Assessment of prospective CYP2C19</u> genotype guided <u>Dosing of AntiPlatelet Therapy in Percutaneous Coronary Intervention (ADAPT)</u>

- Rationale
  - It is unknown how physicians will utilize the CYP2C19 test results in a real world setting
- Objective
  - To provide evidence regarding the implementation and effectiveness of CYP2C19 testing
- Hypothesis
  - Pharmacogenetic test results will influence prescribing of antiplatelet medications post PCI



#### The ADAPT study: A Pragmatic Randomized Clinical Trial

Genotyped

PCI

Usual care- no genotyping

**Primary endpoint** Proportion of participants receiving prasugrel/ticagrelor

#### **Secondary endpoints**

- 1. Agreement with the genotype guided antiplatelet recommendations
- 2. Clinical Outcomes: Major Adverse Cardiac **Events and Major Bleeding**



### **Study Intervention**

- Genotyped Group
  - Buccal swab for genotyping on the SpartanRx rapid turnaround device (CYP2C19 \*2, \*3, \*17)
  - Genotyped guided recommendations provided verbally

```
CYP2C19 *2 or *3 carriers → prasugrel or ticagrelor 
CYP2C19 *1 or *17 carriers → clopidogrel
```

- Antiplatelet choice remained at the discretion of the treating interventional cardiolc
- Usual Care
  - Saliva collected for post study genetic analysis



CYP2C19

#### Inclusion/Exclusion Criteria

- Inclusion
  - Age ≥ 18 and ≤ 80 years
  - PCI with stent implantation
- Exclusion
  - Need for imminent surgery
  - History of intracranial hemorrhage, stroke
  - Active bleeding
  - Need for long-term anticoagulation
  - Study staff unavailable to conduct randomization or genotyping



### Sample size determination

- Rate of pre-study prasugrel/ticagrelor use (~20%)
- Anticipated increase in prasugrel/ticagrelor prescribing based on frequency of CYP2C19 LOF alleles (~30-35%)
- A sample size of 138 per group would provide 80% power at an alpha=0.05 to detect a 15% difference in prasugrel/ticagrelor prescribing between the groups
- Sample size was increased to 250 per group to allow for subgroup comparisons



### **Participant Demographics**

	Genotyped N=249	Usual Care N=255	P-value
Sex, n(%) Male	181 (73%)	190 (74%)	0.76
Race, n (%) White Black	194 (78%) 48 (19%)	197 (77%) 51 (20%)	0.99
Age	63.0 ± 9.7	62.9 ± 10.2	0.90
ACS	124 (50%)	129 (50%)	0.93



### **Participant History**

	Genotyped N=249	Usual Care N=255	P-value
Medical History, n(%)			
Hypertension	190 (76)	199 (78)	0.67
Cholesterol	112 (45)	113 (44)	0.80
PCI	83 (33)	83 (33)	0.63
Diabetes	89 (35)	79 (31)	0.26
MI	63 (25)	67 (26)	0.84
CABG	32 (13)	36 (14)	0.70
P2Y12 prior, n (%)			
Clopidogrel	80 (32)	85 (33)	0.65
Prasugrel	12 (5)	9 (4)	
Ticagrelor	2 (1)	6 (2)	
None	154 (62)	154 (60)	



#### **Procedure Characteristics**

	Genotyped N=249	Usual Care N=255	p-value
Length of stay, mean (SD), days	2.9 ± 3.7	3.1 ± 4.0	0.66
Drug eluting stents, n(%)	237 (95)	236 (93)	0.27
Number of stents, mean (SD)	1.3 ± 0.6	1.4 ± 0.6	0.73

### CYP2C19 Genotypes for Intervention Group

Genotyping results available 1.4 ± 0.4 hours post swab

Genotype	Frequency	
*1/*1	34%	
*1/*17	31%	
*17/*17	5%	
*1/*2	20%	
*2/*17	5%	28%
*2/*2	3%	J
Inconclusive	4%	



### Primary Outcome: Antiplatelet Drugs Prescribed

	Genotyped N=249	Usual Care N=255	P-value
Clopidogrel	174 (70%)	201 (79%)	0.03
Prasugrel or Ticagrelor	75 (30%)	54 (21%)	

Fisher's exact test



### Prasugrel/ ticagrelor use greater in the LOF carriers

	Geno	<b>Usual Care</b>	
	<u>No-LOF</u> N=174	LOF carriers n=68	N=255
Clopidogrel	136 (78%)	32 (47%)	201 (79%)
Prasugrel or Ticagrelor	38 (22%)	36 (53%)	54 (21%)
	P<0.00	)1 F	P<0.001

# Agreement rate = LOF prasugrel/ticagrelor + non-LOF clopidogrel total number genotyped

### Agreement with genotype guided recommendations

CYP2C19 diplotype	Phenotype	Clop	Pras/ Ticag	Non-agreement reasons
*1/*2 *2/*17 *2/*2	Intermediate or poor metabolizer (n=68)	32 (47%)	36 (53%)	<ul><li>9- Stable CAD</li><li>6- Cost</li><li>3- Contraindications</li><li>3- MD preference</li></ul>
*1/*1 *1/*17 *17/*17	Normal or rapid metabolizer (n=174)	136 (78%)	38 (22%)	<ul><li>6- Disease characteristics</li><li>6- Patient already on therapy</li><li>5- ACS</li><li>5- Recurrent events</li></ul>

**Agreement rate 71%** 

Non-agreement rate 29%



### Prior antiplatelet therapy predicted antiplatelet drug choice independent of genotype

Prior P2Y12	OR remaining on same	95%CI	P-value
Clopidogrel	2.04	1.22, 3.45	0.007
Prasugrel/ ticagrelor	99.3	13.2, 744	<0.0001

## among patient already on prasugrel or ticagrelor

Prior P2Y12	Genotype agreement rate
Clopidogrel (n=80)	76%
Prasugrel/ticagrelor (n=14)	21%
None (n=147)	73%
P-value	<0.0001



#### **Clinical outcomes**

	Genotyped (n=249)	Usual Care (n=255)	P-value
Follow-up time (months)	17.2 (7.5)	16.1 (8.2)	0.14
MACE	34 (13.7)	26 (10.2)	0.27
BARC 3 or 5 bleed	6 (2.4)	8 (3.1)	1.0

MACE= myocardial infarction, stroke, death from cardiovascular cause, stent thrombosis, urgent revascularization

BARC= Bleeding Academic Research Consortium



### **Summary**

- CYP2C19 test results significantly influenced antiplatelet prescribing
- Genotype guided recommendations were followed 71% of the time
- Prior antiplatelet therapy significantly influenced the choice of antiplatelet drugs

#### **Conclusions**

- Antiplatelet prescribing was not universally in agreement with genotype suggested recommendations
- Physicians consider both clinical and genetic factors when prescribing antiplatelet agents following PCI

### **Acknowledgements**

#### **ADAPT Study Team**

Jay Giri

Daniel J. Rader

**Henry Glick** 

William Matthai

**Ashwin Nathan** 

**Karen Monono** 

**Craig Carcuffe** 

Karen Maslowski

**Gene Chang** 

Taisei Kobayashi

Saif Anwaruddin

John Hirshfeld

**Robert Wilensky** 

Howard C. Herrmann

Daniel M. Kolansky

#### **Cardiac Cath Labs**

Hospital of the University of Pennsylvania

**Penn Presbyterian Medical Center** 

Department of Laboratory Medicine

**Funding** 

**Penn Center for Precision Medicine** 



### Extra slide

### **Post-hoc analysis**

	Non-LOF (n=326)	LOF-clop (n=90)	LOF-pras/ticag (n=52)
MACE	33 (10.1)	14 (15.6)	9 (17.3)
Major bleed	6 (1.8)	4 (4.4)	1(1.9)
Non cardiac death	5 (1.5)	1 (1.1)	0 (0)
Composite	42 (12.9)	19 (21.1)	10 (19.2)
		LID 4	0.4

HR 1.84 95% CI 1.06 to 3.20 (p=0.03)

